

Climate Patterns and the Forcing of the Polar Stratosphere in Winter

Yvan J. Orsolini¹ (orsolini@nilu.no), Alexei Karpechko², Grigory Nikulin³

ades of research, it is still unclear which tropospheric perturba-

tions pre-date SSWs, although blocking precursors have been

noted in early case studies, and the recent comprehensive study

of SSWs during the 40-year period 1959-2002 by Kindem et al.

[2006] indicates that, in the mean, positive geopotential anoma-

that lead to a cold (warm) winter stratosphere. To systematically

We examined changes in the distribution (histogram) of

PSCv, when Pacific patterns were in either phases. Sur-

prisingly, only PAC EOF-4 induced a notable change. In

its negative phase, the PSCv distribution extends toward

much larger values than in the positive phase, when no val-ues larger than 35 were found. The EOF4, with its Alaskan

blocking and its pronounced ridge extending to the pole, is

associated with lesser potential occurrences of PSCs. This

is fully consistent with U60 and Tcap, histograms. Only the

PAC EOF-4 induced noticeable change: weaker winds and

higher temperatures in the positive phase are consistent with

PAC EOF (1959-2002)

PSCv

Histogram of PSCv composited against the positive

phase (grey shade) and the negative phase (purple) of

ERA-15 period (1978-1993). Blocking was defined using a

simple wind criterion [Pavan et al., 2000]. We composited

the blocking frequency (number of blocked days per month)

for large and weak indices of the PAC EOF4. In its positive

phase, the pattern is associated with enhanced blocking occur-

rences west of the dateline, in the location of the ridge of at

500mb. In its negative phase, the blockings are shifted east-

ward of the dateline, but the high anomaly does not extend far

each PACIFC EOFs. EOF1 at top, EOF4 at bottom.

We re-examine the nature of tropospheric perturbations

lies over northern Scandinavia precede SSWs

Histogram of PSCv

the lessened PSCv.

20

10

20

10

20

10

20

10

¹Norwegian Institute for Air Research, ²Finnish Meteorological Institute, ³Laboratoire de Meteorologie Dynamique du CNRS

Introduction

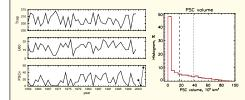
In the northern hemisphere, large-scale waves originating in the troposphere strongly condition the wintertime circulation of the stratosphere. The highly variable wave amplitudes and fluxes in the troposphere, and the varying upward propagation conditions (both vertical and meridional) contribute to the high inter-annual and intra-seasonal variability of the northern hemisphere polar temperatures and vortex. Rapid, wave-driven changes in the stratospheric circulation are exemplified by the phenomenon

Polar vortex diagnostics

- Polar cap temperatures and zonal winds We characterize the lower and mid polar stratosphere in winter by • 475K temperature averaged over the polar cap (latitudes above
- 60N), Tcap
- zonal-mean zonal wind at 60N at 475K, U60, as a measure of the polar vortex strength.

Polar stratospheric cloud volume (pscv)

A measure of the coldness of the winter stratosphere that is widely used in ozone research is the polar stratospheric cloud (PSC) poten-tial, measuring the three-dimensional extent of the stratospheric region where PSCs can form, at temperatures below a threshold of typically 190K. When scaled by the chlorine loading, the seasonally averaged PSC volume is tightly connected to ozone loss for that year. PSCv is expressed in millions of cubic kilometers, and is highly non-Gaussian. Data: winter (DJF) months for the ERA-40 period (1959-2002), 132 months in total



Pacific climate patterns

Climate patterns from EOF analysis

Leading monthly-mean EOFs of the Pacific (PAC) (20N-87.5N, 110E-90W) sector were calculated form the 500-mb geopotential heights. We retain the four highest order EOFs : the Pacific-North America pattern (32%), and a series of EOFs related to North Pacific blockings: an EOF-2 resembling the West Pacific pattern (20%), an EOF-3 (9%) and an EOF-4 (7%). Pattern indices have been normalised, and when using composites we consider large positive (>0.67) or negative (<-0.67) values.


The EOF-4 and North Pacific Blocking

The EOF-4 extends the most polewards, into the high Arctic and across the North Pole toward the North Atlantic. In its positive phase, the PAC EOF-4 is associated with a blocking High over Alaska. We found that nearly 25% of all winter months (30 cases out of 132) were characterised by an anomalously high or low PAC EOF-4 index. We note that the PAC EOF-4 has the largest intensity in the stratosphere (at 50mb) of all the four patterns, with higher heights over the pole (and hence a weaker polar vortex).

We examined the number of blocked days at every longitude and at a latitude of 60N for each winter month of the

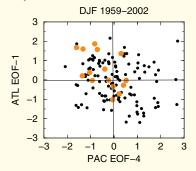
Leading PACIFIC EOFS at 500mb and 50mb, and horizontal wind speed composited at 500mb

polewards.



Cold months with extreme PSCv

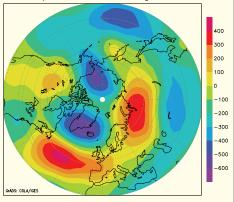
Joint occurrences of Pacific Blocking (EOF4) and NAO Scatter plot of the indices of the PAC EOF-4 and the NAO for all the 132 (DJF) months of the ERA-40 record. Months with extremely large PSCv, in excess of 40, are highlighted (orange circles). These particular months (15 in total) tend to cluster in the quadrant where PAC EOF-4 is negative and the NAO is positive.



Composite for "Cold Months" (PSCV>40)

The composite of 500mb geopotential height for all the 15 months during which PSCv was in excess of 40 shows a clear positive NAO signature, with an enhanced Icelandic low. It also shows negative geopotential anomalies in the North Pacific, with a trough extending to the Pole, as in the negative phase of PAC EOF-4.

composite GEOP 500 : large PSCv



BLOCKING FREQUENCIES EOF-4 PAC WINTER (DJF) ba 60 90 120 150 180 210 240 270 300 330 30 lonaitude

Conclusions

- North Pacific blockings are important to "rock" the stratosphere.
- Cold winter months, large PSC volume and potential ozone loss, are characterised by the absence of north Pacific blockings east of the dateline, and by a positive NAO.

References

Pavan, V., S. Tibaldi and C. Brankovic, Seasonal prediction of blocking frequency : results from winter ensemble experiments, Q. J. R. Meteorol. Soc., 126, 2125-2142, 2000b

Orsolini, Y.J. and F.J. Doblas-Reves, 2003, Ozone Signatures of Climate Patterns over the Euro-Atlantic Sector in the Spring, Ouart, J. Roy, Meteor, Soc., 129, 3251-3263. Kindem, I., Y.J. Orsolini, and N. Kvamstø, Seasonal hindcasts of the NAO with a stratosphere-troposphere model, to be submitted, 2006.